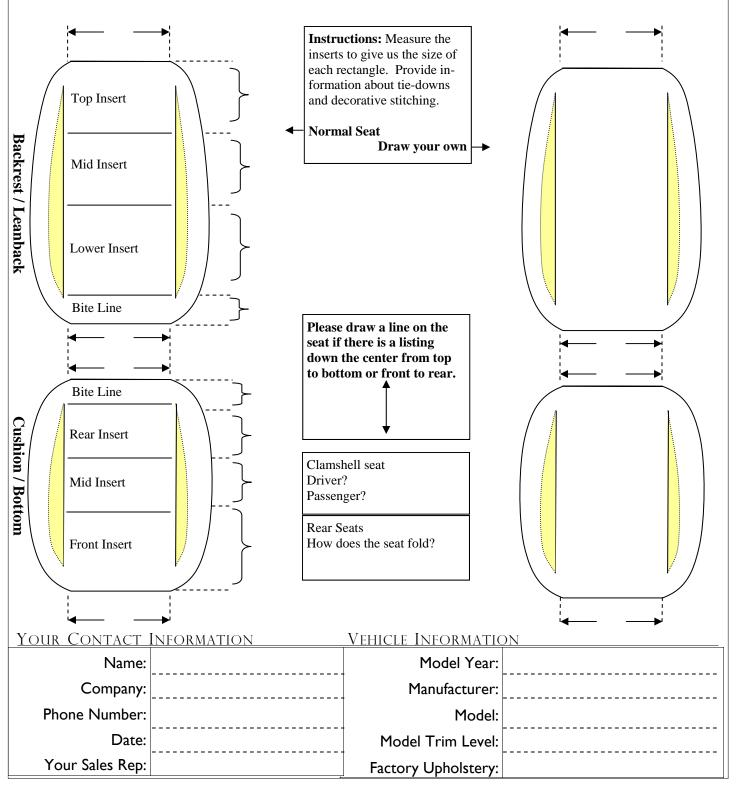


## Seat Heater Measuring Template E-mail:

Phone: 800-927-6787

Fax: 248-680-2326

sales@checkcorp.com

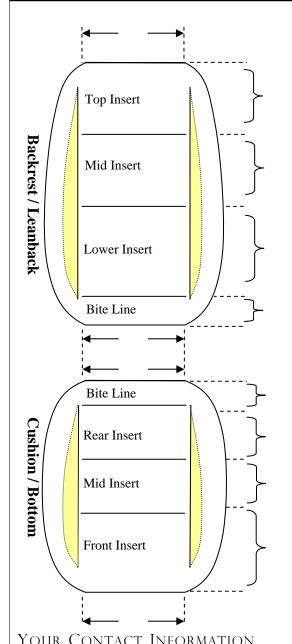




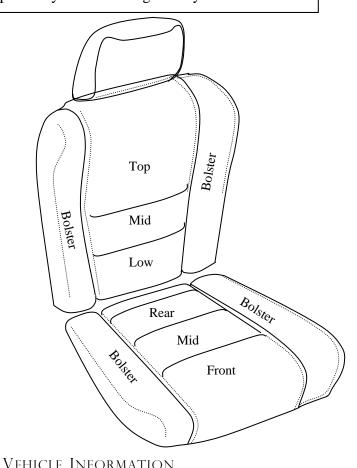
## Seat Heater Measuring Template E-mail:

Phone: 800-927-6787 Fax: 248-680-2326

sales@checkcorp.com



**Instructions:** Measure each insert (rectangle of upholstery between the bolsters) for length and width. We want the size of each individual insert. If you see stitching in the upholstery that is decorative only, or if there is a line down the center of the seat from top to bottom, please let us know. For best results, provide information about the upholstery foam backing density and thickness.



1 Our Comment in Ordination Tenicle in Ordination			
Name:		Model Year:	
Company:		Manufacturer:	
Phone Number:		Model:	
Date:		Model Trim Level:	
Your Sales Rep:		Factory Upholstery:	